

Properties Of Steel Fiber Reinforcement Concrete With Different Characteristic Of Steel Fiber

Shahiron Shahidan^{1 a}, Mustaqqim Abdul Rahim^{2b}, NikSuharlizaNikZol^{2 c}
Muhammad Azizi Azizan^{2 d}, Isham Ismail^{1 e}

¹Faculty of Civil and Environmental Engineering, Universiti Tun Hussein Onn, 86400, Batu Pahat, Johor, Malaysia.

²Civil Engineering Department, School of Environmental Engineering, Universiti Malaysia Perlis, 02600 Arau, Perlis, Malaysia.

Email: ^ashahiron@uthm.edu.my ^bmustaqqim@unimap.edu.my

^cniksuharliza_nikzol@yahoo.com.my ^daziziazizan@unimap.edu.my ^eisham@uthm.edu.my

Keywords: Steel Fiber, Volume Friction, Length of Steel Fiber, Fresh Concrete, Compressive Strength Test.

Abstract. Currently in concrete technology a lot of materials were introduced to improve the quality and properties of concrete. Additional materials include the use of steel fibers into the concrete mix. With the used of steel fibers, it can enhance the strength of the concrete. In this research, two parameters will be investigated which is the volume friction of the steel fiber and the length of the steel fiber. End-hooked steel fiber with the length of 33 mm and 50 mm and the percentage of steel fiber 0.5 %, 1.0 % and 1.5 % used in this research. The size of the mold used is 100 mm x 100 mm x 100 mm. The characteristics during the fresh concrete were also investigated by conducting the slump test, compaction test and vebe test. All the samples has been cured in the water for 7th, 14th and 28th days for the compressive strength test. Based on result, it was concluded that the optimum percentage of steel fiber in this report was 1.0 % for the end-hooked steel fiber with 33 mm length which provided the highest compressive strength at 28 days.

Introduction

Concrete is the most common construction material in the industry. The tensile strength of concrete is usually only about one tenth of its compressive strength and relatively brittle [1]. Usually the normal concrete is reinforced with steel reinforcing bars. For most application, with small and randomly distributed fibers it is becoming increasingly popular to reinforce the concrete. In the past 50 years, fiber reinforced concrete (FRC) has been shown not only give a better resistance to high strain rate loading compared to conventional concrete but also provide better control of plastic shrinkage and crack spreads. Thus, the FRC more commonly used to resist impact or explosive loads in structures designed [2].

The fiber was used in concrete to increase the tensile strength of concrete. The fiber can help to maintain the structural integrity and cohesiveness in the material. It also can help to provide crack resistance and crack control, improve the post-cracking and others. About 40 years ago the design and research of the steel fiber reinforced concrete (SFRC) start to increase and after that various types of steel fiber have been developed. The steel fiber was produced in the different of shape, size and surface structure. The steel fiber that was produced has different mechanical properties such as tensile strength, grade of mechanical anchorage and capability of stress distribution and absorption. Thus the concrete properties have the different influence [3]. The objectives of this research is to determine the compression strength of the steel fiber reinforced concrete and to compare the effect of different characteristic of steel fiber reinforced concrete as well as to assess the workability of the fresh concrete with the different percentage of steel fiber.

Materials and Methods

The type steel fiber used was hooked and steel fiber. Different characteristic which is 33 mm and 50 mm long of steel fiber. The steel fiber obtained from Maccaferri Sdn Bhd. The mix proportion for the steel fiber are 0.5%, 1.0% and 1.5% and calculate based on the volume fraction. The size of mould was 100 mm x 100 mm x 100 mm. Test on fresh concrete such as slump test, compaction factor test, Vebe test. This test was to measure the workability of the fresh concrete. The concrete slump test was according to BS 1881 : Part 102 : 1983 [4]. Compaction factor test was done according to BS : 1191 : 1959 [5]. Vebe test was done according to the standard BS EN 12350-3, 2009 [6]. The curing was an important process to prevent the concrete specimens from losing their moisture while they are gaining their required strength. It was according to BS 1881 Part 112 : 1983 [7]. All concrete specimens will cure in water at room temperature for 7th, 14th and 28th days. The tests for compressive strength were done on 100 mm x 100 mm x 100 mm cubes in accordance to the standard MS EN 12390-3:2012 [8]. Compressive strength is defined as the maximum resistant of the concrete cube to axial loading.

Results and Discussions

1. Slump test

From the Figure 1, it shows that the slump test has low workability when the percentage of steel fiber was increase. With 0.5 % steel fiber the result shows that the 33 mm length of steel fiber has higher workability which is 97 mm and the 50 mm length of steel fiber only was 90 mm. The short steel fibers have high workability than the long steel fiber. A short length of steel fiber will fill up the void and the concrete will compacted. If the workability was high that means the slump test result will be increased. From the table 1, the degree of workability for the in this experiment was classified as medium that ranging from 50 to 100 mm.

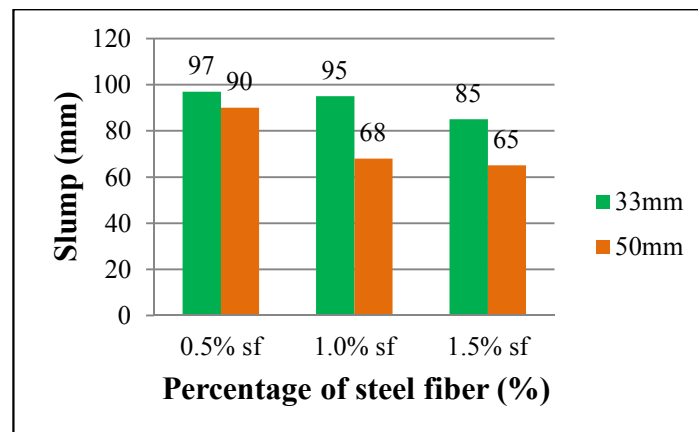


Figure 1 : Slump test result (mm) versus percentage of steel fiber (%).

Table 1 : The standard of slump test result.

Degree of workability	Slump (mm)
Very low	0-25 mm
Low	25-50 mm
Medium	50-100 mm
High	100-175 mm
Very high	collapsed

2. Compaction factor test

The result for compaction test was shown in Figure 2. The higher compaction factor was 0.92 for 33 mm length of steel fiber at 0.5 % compared to 55 mm length of steel fiber only 0.90. When the percentage of steel fiber was increased, the value of compaction test result was decreased. The result was slowly decreased by the increasingly percentage of the steel fiber. The others result for 33 mm and 50 mm length of steel fiber is suitable compaction factor because it is between 0.85 to 0.92 and it having medium and low workability as show in Table 2.

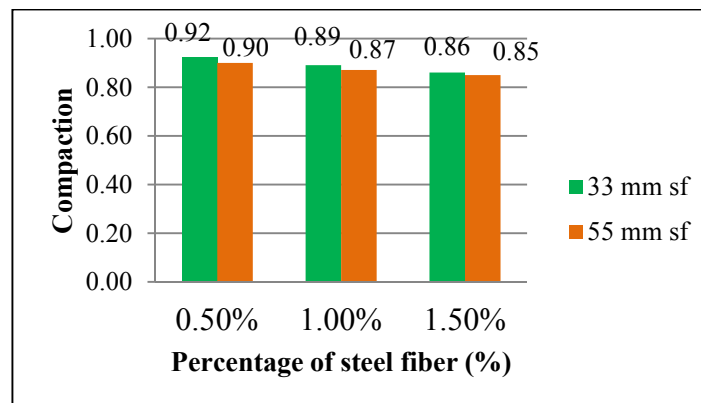


Figure 2 : Compaction factor versus percentage of steel fiber (%).

Table 2: The standard of compaction test result.

Range	Workability
< 0.75	Very low
0.75 - 0.85	Low
0.85 - 0.92	Medium
0.92 - 0.95	High

3. Vebe test

Figure 3 show the result of Vebe test. The length of 33 mm steel fiber has shorter Vebe time compared than the 50 mm length of steel fiber. When the amount of steel fiber and length of steel fiber was increase, the Vebe time also was increased. Its means the workability are high. The workability was effect due to length of steel fiber. Concrete are insensitive when using longer steel fiber in the concrete. The 50 mm lengthwith 1.5 % of steel fiber has the highest Vebe time among all other mixes.

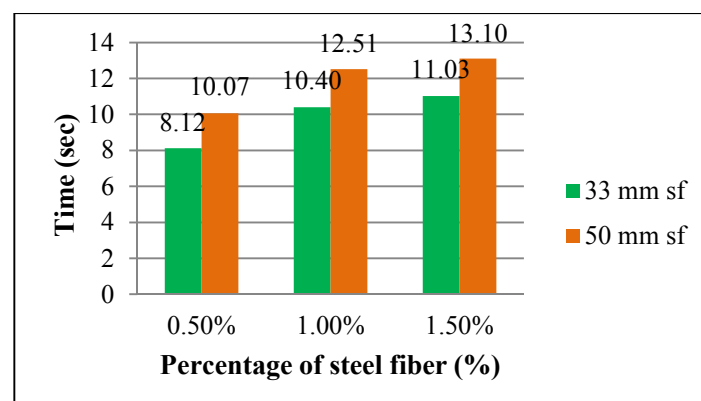


Figure 3 : Vebe time (sec) versus percentage of steel fiber (%).

4. Compressive strength test

4.1 Compressive strength for 0.5 % of steel fiber.

The 33 mm length of steel fiber was stronger compared to 50 mm length of steel fiber in term of compressive strength. The higher compressive strength was 34.48 MPa at the 28th days for the 33 mm length of steel fiber. This might be due because the short steel fiber was easy to fill up the void and the concrete was compacted compared with long steel fiber.

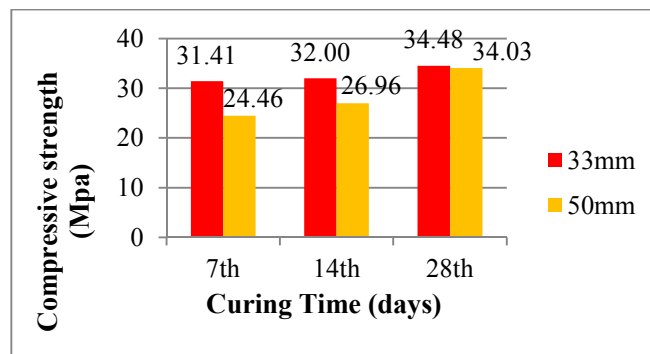


Figure 4 : Compressive strength for 0.5 % of steel fiber.

4.2 Compressive strength for 1.0 % of steel fiber.

The same result was obtained for the 1.0 % of steel fiber. The higher compressive strength was 46.04 MPa at the 28th days from 33 mm length of steel fiber.

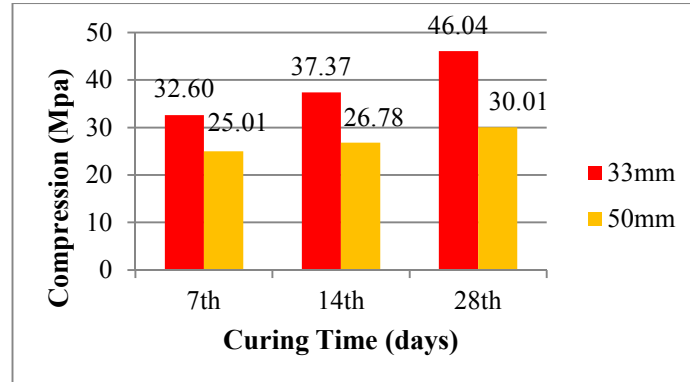


Figure 5 : Compressive strength for 1.0 % of steel fiber.

4.3 Compressive strength for 1.5 % of steel fiber.

From 1.5 % of steel fiber, the result is shown in the Figure 6. The 33 mm length of steel fiber was also stronger compared to 50 mm length of steel fiber in term of compressive strength. The higher compressive strength was 35.28 MPa at the 28th days from 33 mm length of steel fiber. This might be due because the short steel fiber was easy to fill up the void and the concrete was compacted compared with long steel fiber. At the 7th curing, maturity level was weak compared to 28th days curing because at the 28th curing the concrete had reached the level of maturity. Its means the compressive strength was increased when the time of curing were increased.

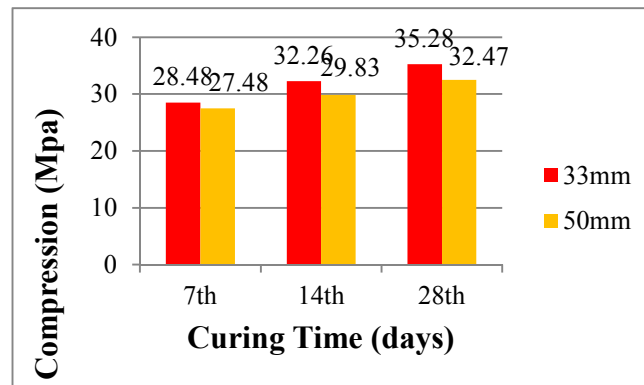


Figure 6 : Compressive strength for 1.5 % of steel fiber.

Conclusion

For the hardened properties of concrete, the steel fiber can increase the compressive strength. The shorter steel fiber enhanced the compressive strength more than the long steel fiber. Compressive strength was improved when the amount of steel fiber was increased. The maximum volume of steel fiber is 1.0 % which gives the higher compressive strength. Meanwhile for the long steel fiber, the higher compressive strength was achieved at the 0.5% of steel fiber. Overall, it can be concluded that by using steel fiber can improve the strength of concrete. The short steel fiber can improve more compressive strength compared to long steel fiber.

Acknowledgement

This work was supported by Short Term Grant(U114), Universiti Tun Hussien Onn Malaysia and collaboration with Civil Engineering Department Universiti Malaysia Perlis

References

- [1] Perumalsamy N. B, Sarendra P. S, "Fiber Reinforced Cement Composites", Mc Graw Hill International Editions 1992.
- [2] Xu Z., H. Hao, H.N. Li., 2012. Experiment study of dynamic compressive properties of fiber reinforced concrete material with different fibers. School of Civil and Resource Engineering. University of Western Australia, Crawley, WA 6009, Australia. Material and Design 33, 42-55.
- [3] Magnusson J, Hallgren M. Reinforced high strength concrete beams subjected to air blast loading. In: Jones N, Brebbia CA, editors. Structures Under Shock and Impact VIII. WIT Press; 2004.
- [4] British Standard 1881 : Part 102 : 1983, Method for determination of slump test.
- [5] British Standard : 1191 : 1959, Method for determination the compaction factor test.
- [6] British Standard EN 12350-3, 2009, Method for determination the Vebe test.
- [7] British Standard 1881 Part 112 : 1983, Method for curing.
- [8] MS EN 12390-3:2012, Method for determination the compressive strength.